

# MICRO 5 SERIES



## Illuminating innovation with the power of MICRO light

## **Linear LED Fixtures**

Introducing the MICRO 5 Series, Q-Tran's smallest line of linear fixtures. ATOM, ALTA,TILT, and SLITE are masterfully designed and engineered after some of our most popular fixtures, TORQ, TALO, VEVE, and MDIN. At approximately ½ the size of our standard products, these fixtures deliver the same lumen output at the same wattage, making them ideal for a variety of applications for when space is limited, but superior light is needed. Available in satin or black finishes, with frosted or diffused lenses, or encapsulated in clear or translucent.

- o Satin and black finishes
- o Static White: 2000K 4000K
- o RGE
- o UL Listed: dry (IP20), damp (IP54), wet (IP67)
- o Bare wire or barrel connectors available

- o End or bottom fed on select options
- o Photometric files available
- o Manufactured in the USA
- o 5 year warranty

155 Hill St, Milford, CT 06460 | (203)367-8777 | ©2021 Q-Tran, Inc. | All Rights Reserved | www.q-tran.com

## **ATOM**



60% Smaller than the TORQ Fixtures available in satin or black Available with frosted or diffused lens Encapsulation with clear or translucent finish Available with stainless steel mounting clips Custom lengths up to 98.43"

#### **ATOM**



**TORQ** 

**AVAILABLE IN** 

SW RGB

**RATED** 

DRY DMP ENC

## **ALTA**



55% Smaller than the TALO Fixtures available in satin or black Available with frosted or diffused lens Encapsulation with clear or translucent finish Available with stainless steel or magnetic mounting clips Custom lengths up to 98.43"

#### **ALTA**



**AVAILABLE IN** 

SW RGB

**RATED** 

DRY DMP ENC

## TILT



60% Smaller than the VEVE Fixtures available in satin or black Available with frosted or diffused lens Available with stainless steel mounting clips

#### TILT



**AVAILABLE IN** 

SW RGB

**RATED** 

DRY DMP

## SLITE



Custom lengths up to 98.43"

20% Smaller than the MDIN

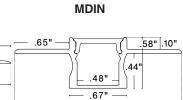
Custom lengths up to 98.43"

Available with frosted or diffused lens

Encapsulation with clear or translucent finish

Available in satin

## **SLITE**



1.98'

**AVAILABLE IN** SW RGB

**RATED** 

DRY DMP ENC

## WAVE



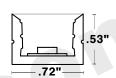
60% Smaller than the BOXA Available in 1.0, 2.0 and 4.0 watts/ft DRY (IP20), and WET (IP67) ratings Available with clips (WSC) or mounting channel (PPS) Custom lengths up to 191" Up/down bend

Designed to be mudded into drywall for a flush application

### **WAVE**



#### **BOXA**



**AVAILABLE IN** 

SW RGB

**RATED** 

DRY WET

## **NEXUS**

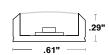


60% Smaller than the WURM Available in 1.0, 2.0 and 4.0 watts/ft DRY (IP20), and WET (IP67) ratings Available with clips (WSCS) Custom lengths up to 191" Helical bend

## **NEXUS**



#### WURM



**AVAILABLE IN** 

SW RGB

**RATED** 

DRY WET

## **ANYBEND**

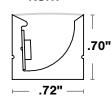


60% Smaller than the KURV Available in 1.0, 2.0 and 4.0 watts/ft DRY (IP20), and WET (IP67) ratings Available with clips (WSC) or mounting channel (PPS) Custom lengths up to 191" Up/down and side-to-side bend

#### **ANYBEND**



#### **KURV**



**AVAILABLE IN** 

SW RGB

**RATED** 

DRY WET